
Mastering the Art of Buzzard Banjo Clawhammer Style: An In-Depth Guide

Nestled amidst the vibrant tapestry of American folk music, the Buzzard Banjo Clawhammer style stands as a testament to the rich traditions of the Appalachian Mountains. With its infectious rhythmic pulse and captivating melodies, this technique breathes life into timeless tunes, evoking the spirit of the land and its people.



Buzzard Banjo - Clawhammer Style by Dan Levenson

★★★★★ 4.5 out of 5
Language : English
File size : 29922 KB
Screen Reader : Supported
Print length : 41 pages
Paperback : 276 pages

Dimensions : 6.5 x 9.45 inches



Origins and History

The Buzzard Banjo Clawhammer style traces its lineage back to the early 19th century, intertwining with the rise of African American banjo playing in the rural South. It is believed that enslaved African Americans adapted the West African gourd banjo, incorporating elements of their traditional rhythms and melodies into their own musical expression. This fusion of musical influences laid the foundation for the distinct sound and style that would later become known as Buzzard Banjo Clawhammer.

In the early 20th century, Buzzard Banjo Clawhammer gained wider recognition as white musicians began to embrace and perform the style. Prominent figures such as Fred Van Eps and Dock Boggs popularized the technique, bringing it to a broader audience through recordings and performances. Today, Buzzard Banjo Clawhammer continues to captivate musicians and audiences alike, carrying the legacy of its rich history and inspiring a new generation of players.

Essential Techniques

At the heart of Buzzard Banjo Clawhammer style lies a unique combination of techniques that produce its characteristic rhythmic drive and melodic ornamentation. Here are some fundamental techniques:

- Clawhammer Grip: This distinctive hand position resembles a bird's claw, with the thumb and middle finger plucking the strings while the index and ring fingers dampen or "claw" the strings.
- Thumb Lead: The thumb plays a leading role in driving the rhythm, alternating between striking the fifth string (drone string) and plucking the other strings.
- Clawed Notes: The index and ring fingers "claw" the strings, creating a percussive effect that complements the melodic lines.
- Syncopated Rhythms: Buzzard Banjo Clawhammer often incorporates syncopated rhythms, where the accents fall on unexpected beats, adding rhythmic complexity and interest.
- Melody Variations: Players often embellish melodies with hammerons, pull-offs, and slides, adding melodic depth and nuance.

Famous Players and Recordings

Throughout history, numerous renowned musicians have left an indelible mark on the Buzzard Banjo Clawhammer style. Here are a few notable figures:

- Fred Van Eps: As one of the earliest recorded banjo players, Fred Van Eps popularized the Clawhammer style in the early 20th century with his intricate solos and virtuoso techniques.
- Dock Boggs: Known as the "Ramblin' Man," Dock Boggs' haunting vocals and soulful banjo playing showcased the raw power and emotional depth of Buzzard Banjo Clawhammer.
- Mike Seeger: A renowned folklorist and musician, Mike Seeger played a significant role in preserving and promoting traditional Appalachian music, including Buzzard Banjo Clawhammer.
- Bruce Greene: As a contemporary master of the style, Bruce Greene
 has captivated audiences with his virtuosic playing and deep
 understanding of Buzzard Banjo Clawhammer.



Tips to Enhance Your Clawhammer Banjo Playing


Embarking on the journey of mastering Buzzard Banjo Clawhammer style requires patience, dedication, and a keen ear for the nuances of the technique. Here are a few tips to enhance your playing:

- Start with a Good Banjo: Choose a banjo that is well-suited for Clawhammer playing, with a comfortable neck, good tuning stability, and a resonant sound.
- Practice Regularly: Consistency is key in developing muscle memory and improving your technique. Set aside dedicated practice time and focus on refining your hand movements and rhythm.
- Listen to Recordings: Immerse yourself in the music of experienced
 Buzzard Banjo Clawhammer players. Study their techniques, listen for

rhythmic subtleties, and analyze their melodic variations.

- Find a Mentor or Teacher: Seek guidance from an experienced banjo player who can provide personalized instruction and feedback to accelerate your progress.
- Attend Workshops and Festivals: Participate in banjo workshops and festivals to connect with other players, share knowledge, and gain inspiration.

Buzzard Banjo Clawhammer style stands as a testament to the enduring power of American folk music, carrying the spirit and traditions of the Appalachian Mountains through generations. With its infectious rhythmic pulse, captivating melodies, and rich history, this technique continues to inspire and captivate musicians and audiences alike. Whether you are a seasoned player or a curious novice, embracing the Buzzard Banjo Clawhammer style is an enriching musical journey that promises to ignite your passion for the banjo and connect you to the roots of American folk music.



Buzzard Banjo - Clawhammer Style by Dan Levenson

★★★★ 4.5 out of 5
Language : English
File size : 29922 KB
Screen Reader : Supported
Print length : 41 pages
Paperback : 276 pages


Dimensions : 6.5 x 9.45 inches





The Knitting Bible by Mandy Concepcion: A Comprehensive Review and Guide

: Welcome to the world of The Knitting Bible, the ultimate reference guide for knitters of all skill levels. Authored by renowned knitwear...



More Zeal Than Discretion: A Closer Look at the Risks and Benefits of Overenthusiasm

Enthusiasm is often seen as a positive trait. It can motivate us to achieve great things and make life more enjoyable. However, there is such a thing as too much...